

#### HIGHLIGHTS OF PRESCRIBING INFORMATION

These highlights do not include all the information needed to use HYQVIA safely and effectively. See full prescribing information for HYQVIA.

HYQVIA [Immune Globulin Infusion 10% (Human) with Recombinant Human Hyaluronidase] Solution for subcutaneous administration Initial U.S. Approval: 2014

#### **WARNING: THROMBOSIS**

See full prescribing information for complete boxed warning

- Thrombosis may occur with immune globulin products, including HYQVIA. Risk factors may include advanced age, prolonged immobilization, hypercoagulable conditions, history of venous or arterial thrombosis, use of estrogens, indwelling vascular catheters, hyperviscosity and cardiovascular risk factors.
- For patients at risk of thrombosis, administer HYQVIA at the minimum dose and infusion rate practicable. Ensure adequate hydration in patients before administration.
- Monitor for signs and symptoms of thrombosis and assess blood viscosity in patients at risk of hyperviscosity.

#### **INDICATIONS AND USAGE**

HYQVIA is an immune globulin with a recombinant human hyaluronidase indicated for the treatment of Primary Immunodeficiency (PI) in adults. (1) I imitation of Use:

Safety and efficacy of chronic use of recombinant human hyaluronidase in HYQVIA have not been established in conditions other than PI.

# **DOSAGE AND ADMINISTRATION**

For subcutaneous use only.

	Initial Treatment Interval/Dosage Ramp-Up Schedule						
Week	Infusion Number	Dose Interval	Example for 30 grams per 4 weeks				
1	1st infusion	1-week-dose	7.5 grams				
2	2 <sup>nd</sup> infusion	2-week-dose	15 grams				
3		No infusion					
4	3 <sup>rd</sup> infusion	3-week-dose	22.5 grams				
5	No infusion						
6	No infusion						
7	4 <sup>th</sup> infusion (if required)	4-week-dose	30 grams				

Naïve to IgG treatment or switching from Immune Globulin Subcutaneous (Human) [IGSC]: 300 to 600 mg/kg at 3 to 4 week intervals, after initial ramp-up. (2.1) Switching from Immune Globulin Intravenous (Human) [IGIV] treatment: Use same dose and frequency as previous intravenous treatment after the initial ramp-up. (2.1)

# **DOSAGE FORMS AND STRENGTHS**

 A dual vial unit containing 10% IgG (100 mg/mL) and 160 U/mL Recombinant Human Hyaluronidase (3). HYQVIA is available in the following strengths:

Immune Globulin Infusion 10% (Human)	Recombinant Human Hyaluronidase
Grams Protein	Units
2.5	200
5.0	400
10.0	800
20.0	1600
30.0	2400

#### CONTRAINDICATIONS

- History of anaphylactic or severe systemic hypersensitivity reactions to Immune Globulin (Human). (4)
- IgA deficient patients with antibodies against IgA and a history of hypersensitivity. (4)
- Known systemic hypersensitivity to hyaluronidase or Recombinant Human Hyaluronidase of HYQVIA. (4)

#### **WARNINGS AND PRECAUTIONS**

- IgA-deficient patients with anti-IgA antibodies are at greater risk of severe hypersensitivity and anaphylactic reactions. (5.1)
- Thrombosis may occur following treatment with immune globulin products including HYQVIA. (5.2)
- Antibodies to PH20 (recombinant human hyaluronidase) can develop. The
  potential exists for such antibodies to cross-react with endogenous PH20
  which is known to be expressed in the adult male testes, epididymis,
  and sperm. It is unknown whether these antibodies may interfere with
  fertilization in humans. The clinical significance of these antibodies is not
  known. (5.3)
- Aseptic Meningitis Syndrome (AMS) may occur. Discontinue treatment if AMS symptoms appear. (5.4)
- Acute intravascular hemolysis may occur. Monitor for clinical signs and symptoms of hemolysis and hemolytic anemia. (5.5)
- Infusion into or around an infected area can spread a localized infection. (5.7)
- Monitor for pulmonary adverse reactions (transfusion-related acute lung injury [TRALI]). (5.8)
- May carry a risk of transmitting infectious agents, e.g., viruses, the variant Creutzfeldt-Jakob disease (vCJD) agent and, theoretically, the Creutzfeldt-Jakob disease (CJD) agent. (5.9)

# **ADVERSE REACTIONS**

The most common adverse reactions observed in clinical trials in >5% of subjects were: local reactions, headache, antibody formation against recombinant human hyaluronidase (rHuPH20), fatigue, nausea, pyrexia, and vomiting. (6.1)

To report SUSPECTED ADVERSE REACTIONS, contact Baxter Healthcare Corporation at 1-866-888-2472 or FDA at 1-800-FDA-1088 or www.fda.gov/medwatch.

#### **DRUG INTERACTIONS**

Passive transfer of antibodies may transiently interfere with the immune responses to live virus vaccines, such as measles, mumps, and rubella. (7)

#### **USE IN SPECIFIC POPULATIONS**

- Pregnancy: No human data. Use only if clearly indicated. Pregnancy registry available. (8.1)
- Geriatric: In patients over age 65 or in any patient at risk of developing renal insufficiency, do not exceed the recommended dose, and consider infusing HYQVIA at lower, more frequent doses. (8.5)

See 17 for PATIENT COUNSELING INFORMATION and FDA-approved patient labeling (Information for Patients).





#### **FULL PRESCRIBING INFORMATION**

# HYQVIA [Immune Globulin Infusion 10% (Human) with Recombinant Human Hyaluronidase]

#### **FULL PRESCRIBING INFORMATION: CONTENTS\***

- 1 INDICATIONS AND USAGE
- 2 DOSAGE AND ADMINISTRATION
- 2.1 Dosage
- 2.2 Administration
- 2.3 Preparation and Handling
- 3 DOSAGE FORMS AND STRENGTHS
- 4 CONTRAINDICATIONS
- 5 WARNINGS AND PRECAUTIONS
- 5.1 Hypersensitivity
- 5.2 Thrombosis
- 5.3 Immunogenicity of Recombinant Human Hyaluronidase (PH20)
- 5.4 Aseptic Meningitis Syndrome (AMS)
- 5.5 Hemolysis
- 5.6 Renal Dysfunction/Failure
- 5.7 Spread of Localized Infection
- 5.8 Transfusion-Related Acute Lung Injury (TRALI)
- 5.9 Transmittable Infectious Agents
- 5.10 Interference with Laboratory Tests

#### 6 ADVERSE REACTIONS

- 6.1 Clinical Trials Experience
- 6.2 Postmarketing Experience
- 7 DRUG INTERACTIONS

#### 8 USE IN SPECIFIC POPULATIONS

- 8.1 Pregnancy
- 8.3 Nursing Mothers
- 8.4 Pediatric Use
- 8.5 Geriatric Use
- 11 DESCRIPTION

#### 12 CLINICAL PHARMACOLOGY

- 12.1 Mechanism of Action
- 12.3 Pharmacokinetics

#### 13 NONCLINICAL TOXICOLOGY

- 13.1 Carcinogenesis, Mutagenesis, Impairment of Fertility
- 13.2 Animal Toxicology and/or Pharmacology
- 14 CLINICAL STUDIES
- 15 REFERENCES
- 16 HOW SUPPLIED/STORAGE AND HANDLING

# 17 PATIENT COUNSELING INFORMATION and FDA-approved patient labeling (Information for Patients)

\*Sections or subsections omitted from the full prescribing information are not listed.

# **WARNING: THROMBOSIS**

- Thrombosis may occur with immune globulin products, including HYQVIA. Risk factors may include advanced age, prolonged immobilization, hypercoagulable conditions, history of venous or arterial thrombosis, use of estrogens, indwelling vascular catheters, hyperviscosity and cardiovascular risk factors. Thrombosis may occur in the absence of known risk factors.
- For patients at risk of thrombosis, administer HYQVIA at the minimum dose and infusion rate practicable. Ensure adequate hydration in patients before administration.
- Monitor for signs and symptoms of thrombosis and assess blood viscosity in patients at risk of hyperviscosity.

# 1. INDICATIONS AND USAGE

HYQVIA is an immune globulin with a recombinant human hyaluronidase indicated for the treatment of Primary Immunodeficiency (PI) in adults. This includes, but is not limited to, common variable immunodeficiency (CVID), X-linked agammaglobulinemia, congenital agammaglobulinemia, Wiskott-Aldrich syndrome, and severe combined immunodeficiencies<sup>1,2</sup>.

Limitation of Use:

Safety and efficacy of chronic use of recombinant human hyaluronidase in HYQVIA have not been established in conditions other than PI.

# 2. DOSAGE AND ADMINISTRATION

For subcutaneous use only.

#### 2.1 Dosage

Initiation of Treatment with HYQVIA

- For patients previously on another IgG treatment, administer the first dose approximately one week after the last infusion of their previous treatment.
- Increase the dose and frequency from a 1-week dose to a 3- or 4-week dose (see ramp-up schedule in Table 1).
- Initiating treatment at a full monthly dose was not evaluated in the clinical trial.

Table 1
Initial Treatment Interval/Dosage Ramp-Up Schedule

Week	Infusion Number	Dose Interval	Example for 30 grams per 4 weeks		
1	1st infusion	1-week-dose	7.5 grams		
2	2 <sup>nd</sup> infusion	2-week-dose	15 grams		
3	No infusion				
4	3rd infusion	3-week-dose	22.5 grams		
5	No infusion				
6	No infusion				
7	4 <sup>th</sup> infusion (if required)	4-week-dose	30 grams		

For patients switching from Immune Globulin Intravenous (Human) [IGIV] treatment:

Administer HYQVIA at the same dose and frequency as the previous intravenous treatment, after the initial dose ramp-up.

For patients naïve to IgG treatment or switching from Immune Globulin Subcutaneous (Human) [IGSC]:

Administer HYQVIA at 300 to 600 mg/kg at 3 to 4 week intervals, after initial ramp-up.

Individualization of Dose

If HYQVIA is administered at the same dose and frequency, the serum IgG levels from HYQVIA should be comparable to serum IgG levels from intravenous treatment.

For dose adjustment:

 Calculate the difference between the patient's serum IgG trough level during HYQVIA treatment and the IgG trough level during the previous intravenous treatment.  Find this difference (in mg/dL) in the columns of Table 2 and the corresponding amount (in mL) by which to increase or decrease the dose based on the patient's body weight and desired change in IgG trough level.

Table 2 Individualization in Volume Administered per Dosing Interval for Intended Change in IgG Trough Level<sup>a</sup>

	Difference in IgG Trough Levels						
Body Weight	100 mg/dL	200 mg/dL	300 mg/dL	400 mg/dL			
10 kg	3 mL	6 mL	9 mL	12 mL			
20 kg	6 mL	12 mL	18 mL	24 mL			
30 kg	9 mL	18 mL	27 mL	36 mL			
40 kg	12 mL	24 mL	36 mL	48 mL			
50 kg	15 mL	30 mL	45 mL	61 mL			
60 kg	18 mL	36 mL	55 mL	73 mL			
70 kg	21 mL	42 mL	64 mL	85 mL			
80 kg	24 mL	48 mL	73 mL	97 mL			
90 kg	27 mL	55 mL	82 mL	109 mL			
100 kg	30 mL	61 mL	91 mL	121 mL			
110 kg	33 mL	67 mL	100 mL	133 mL			
120 kg	36 mL	73 mL	109 mL	145 mL			
130 kg	39 mL	79 mL	118 mL	158 mL			
140 kg	42 mL	85 mL	127 mL	170 mL			

<sup>&</sup>lt;sup>a</sup> Derived using a slope of 3.3 kg/dL

<u>Example 1</u>: A patient with a body weight of 80 kg has a measured IgG trough level of 800 mg/dL and the reference trough level is 1000 mg/dL. The trough level difference is 200 mg/dL (1000 mg/dL minus 800 mg/dL). The dose of HYQVIA would be *increased* by 48 mL (4.8 grams) per dosing interval.

Example 2: A patient with a body weight of 60 kg has a measured IgG trough level of 1000 mg/dL and the reference trough level is 900 mg/dL. The trough level difference is -100 mg/dL (900 mg/dL minus 1000 mg/dL). The dose of HYQVIA would be **decreased** by 18 mL (1.8 grams) per dosing interval.

HYQVIA can be used to administer a full therapeutic dose in one site up to every four weeks. Adjust the frequency and number of infusion sites taking into consideration volume, total infusion time, and tolerability. Adjust the frequency as needed so that the patient receives the same weekly equivalent dose.

Example: When adjusting a dose of 30 grams administered every 3 weeks; administer 40 grams of HYQVIA every 4 weeks. If a higher trough level is required, relative to intravenous treatment at 3 or 4 week intervals, increase the dose or decrease the dosing interval. Evaluate the use of a second site or infusing at shorter intervals when the volume of HYQVIA is greater than 600 mL.

If a patient misses a dose, administer the missed dose as soon as possible and then resume scheduled treatments as applicable.

If HYQVIA is administered at a different interval than the previous treatment, either intravenously or subcutaneously, then Table 2 should not be used and the dose of HYQVIA should be adjusted, if necessary, based on clinical response.

#### 2.2 Administration

HYQVIA should be administered by a healthcare professional, caregiver or self-administered by the patient after appropriate training.

- Infusion requires an infusion pump capable of infusing a patient's
  therapeutic dose at infusion rates up to 300 mL/hr/site. The pump must
  have the ability to titrate the flow rate up or down if required to improve
  tolerability. To ensure maximum flow rates, use a subcutaneous needle set
  that is 24 gauge and labeled for high flow rates.
- Infuse the two components of HYQVIA sequentially, beginning with the Recombinant Human Hyaluronidase.
- Initiate the infusion of the full dose of the Immune Globulin Infusion 10% (Human) through the same subcutaneous needle set within approximately 10 minutes of the Recombinant Human Hyaluronidase infusion.
- For each full or partial vial of Immune Globulin Infusion 10% (Human) used, administer the entire contents of the Recombinant Human Hyaluronidase vial.

Selection of Infusion Site(s)

The suggested site(s) for the infusion of HYQVIA are the abdomen and thighs. If two sites are used, the two infusion sites should be on opposite sides of the body. Avoid bony prominences, or areas that are scarred, inflamed or infected.

#### Volume per Site

Administer up to 600 mL per site for patients greater than or equal to 40 kg and up to 300 mL per site for patients less than 40 kg.

A second site can be used at the discretion of the physician and patient based on tolerability and total volume. If a second site is used, administer half of total volume of the Recombinant Human Hyaluronidase of HYQVIA in each site.

#### Rate of Infusion

Administer the Recombinant Human Hyaluronidase of HYQVIA at an initial rate per site of approximately 1 to 2 mL per minute, or as tolerated.

Administer Immune Globulin Infusion 10% (Human) of HYQVIA at rates as shown in Table 3 for the initial infusions. If the patient tolerates these infusions at the full dose and maximum rate, adjust both the time intervals and number of rate changes of the ramp-up used for successive infusions at the discretion of the physician and patient.

Table 3
Immune Globulin Infusion 10% (Human) Infusion Rates

	First 2 In	nfusions	Subsequent 2 or 3 Infusions		
	Subjects < 40 kg Subjects ≥ 40 kg (< 88lbs) (≥ 88lbs)		Subjects < 40 kg (< 88lbs)	Subjects ≥ 40 kg (≥ 88lbs)	
Intervals <i>Minutes</i>	Rate per site mL per hour	Rate per site mL per hour	Rate per site <i>mL per hour</i>	Rate per site <i>mL per hour</i>	
5 - 15	5	10	10	10	
5 - 15	10	30	20	30	
5 - 15	20	60	40	120	
5 - 15	40	120	80	240	
Remainder of infusion	80	240	160	300	

# 2.3 Preparation and Handling

- Visually inspect both vials of HYQVIA for discoloration and particulate matter prior to administration.
  - The appearance of the Immune Globulin Infusion 10% (Human) of HYQVIA can vary from clear or slightly opalescent and colorless or pale yellow.
  - The appearance of the Recombinant Human Hyaluronidase of HYQVIA should be clear and colorless.
  - Do not use either component of HYQVIA if either solution is cloudy or has particulates.
- Allow refrigerated product to come to room temperature before use. Do not apply heat or place in microwave.
- · Do not shake HYQVIA.
- Do not mix the Recombinant Human Hyaluronidase and the Immune Globulin Infusion 10% (Human) of HYQVIA into the same container prior to administration.
- Do not mix or administer components of HYQVIA with other products.
   Administer components of HYQVIA sequentially. Do not use either component alone.
- Flush the infusion line with normal saline or Dextrose 5% in water (D5W) if required.
- HYQVIA contains no preservative. Discard any unused product according to local standards for biohazard products.

#### 2.4 Instructions for Administration

Use aseptic technique when preparing and administering HYQVIA for infusion. For more detail on steps, see accompanying Information for Patients.

- 1. Inspect the vials: Inspect for clarity, color, and expiration date(s).
- 2. Prepare for infusion:
- Gather supplies: HYQVIA dual vial unit(s), ancillary supplies, sharps container and infusion pump (program pump per physician recommendation following manufacturer's instructions).
- Prepare a clean work area.
- Wash hands.
- If the Immune Globulin Infusion 10% (Human) and Recombinant Human Hyaluronidase are pooled into separate containers, skip to Step 5.
- 3. Prepare the Recombinant Human Hyaluronidase of HYQVIA (Labeled as "HY"):
- · Remove the protective cap.
- Wipe each stopper with a sterile alcohol wipe and allow to dry.
- Attach a syringe to a needle/needle-less transfer device (to prevent stopper push through or coring), inject air and then draw the full contents of each vial labeled "HY" into a single syringe, if possible.
- Attach the syringe containing the Recombinant Human Hyaluronidase to the subcutaneous needle set and prime up to the needle hub.



- 4. Prepare Immune Globulin Infusion 10% (Human) of HYQVIA (Labeled as "IG"):
- Wipe each stopper with a sterile alcohol wipe and allow to dry.
- Transfer the vial(s) labeled "IG" using one of the following methods:
  - Pool into an infusion bag, using a transfer device per manufacturer's directions. Attach and prime the pump administrating tubing; or-
  - Directly spike the vial using a vented pump administration tubing and prime as directed.

If using a syringe driver, transfer into syringe(s), preferably using a vented spike.



- 5. Prepare the infusion site(s):
- Potential sites for infusion include the middle to upper abdomen and thigh.
- Avoid: bony prominences, blood vessels, scars, or areas that are inflamed or infected.
- If two sites are desired, a bifurcated needle set may be used on opposite sides of the body.
- Rotate sites by choosing opposite sides of the body between successive infusions.
- Cleanse the infusion site(s) with a sterile alcohol wipe beginning at the center of each infusion site and moving outward in a circular motion. Allow the infusion site(s) to dry.



- 6. Insert and secure the 24 gauge subcutaneous needle:
- Pinch at least one inch of skin between two fingers. Insert the needle at a 90-degree angle into the subcutaneous tissue and secure the needle with sterile tape.
- Check placement: gently pull back on the plunger of attached syringe and monitor for any blood return in the tubing.
  - If blood is seen in the tubing, remove and discard the needle and repeat steps 3, 5 and 6 with a new subcutaneous needle and infusion site.
- Secure the needle in place with a sterile protective dressing.



#### 7. Administer the Recombinant Human Hyaluronidase of HYQVIA:

Administer the entire Recombinant Human Hyaluronidase dose first. Start at a rate of 1 to 2 mL per minute per site and increase as tolerated. If more than one site is used, divide the contents equally between sites. At the end of infusion, disconnect the empty syringe and attach pump tubing/syringe containing the Immune Globulin Infusion 10% (Human) of HYQVIA to the same subcutaneous needle set.

8. Administer the Immune Globulin Infusion 10% (Human) of HYQVIA: Within approximately 10 minutes of completing the infusion of the Recombinant Human Hyaluronidase of HYQVIA, start the variable rate program of the infusion pump to initiate the infusion of the full therapeutic dose of Immune Globulin Infusion 10% (Human) of HYQVIA. At the end of infusion, flush infusion tubing up to the needle with normal saline or

# 9. Remove subcutaneous needle(s) from the infusion site(s):

After the infusion is complete, remove the needle set and cover with a protective dressing. Discard any partially used vial(s) and disposable supplies in accordance with local requirements.

#### 10. Document the infusion:

Remove the peel-off label from each Immune Globulin Infusion 10% (Human) vial of HYQVIA used and affix to the patient's treatment record or infusion log. In addition, record the time, date, dose, infusion site location and any reactions after each infusion.

For self-administration, provide the patient with instructions and training for infusion in the home or other appropriate setting.

#### 3. DOSAGE FORMS AND STRENGTHS

Dextrose 5% in water (D5W), if required.

HYQVIA is a dual vial unit consisting of one vial of a liquid solution containing Immune Globulin Infusion 10% (Human) and one vial of a liquid solution containing 160 U/mL Recombinant Human Hyaluronidase.

# 4. CONTRAINDICATIONS

HYQVIA is contraindicated in:

- patients who have had a history of anaphylactic or severe systemic reactions to the administration of IqG.
- IgA deficient patients with antibodies to IgA and a history of hypersensitivity.
- patients with known systemic hypersensitivity to hyaluronidase or Recombinant Human Hyaluronidase of HYQVIA.

# **5. WARNINGS AND PRECAUTIONS**

# **5.1 Hypersensitivity**

Severe hypersensitivity reactions may occur, even in patients who have tolerated previous treatment with IgG. In case of hypersensitivity, discontinue the HYQVIA infusion immediately and institute appropriate treatment. Immune Globulin Infusion 10% (Human) of HYQVIA contains trace amount of IgA (average concentration of  $37\mu g/mL$ ). Patients with antibodies to IgA potentially are at greater risk of developing potentially severe hypersensitivity and anaphylactic reactions.

#### 5.2 Thrombosis

Thrombosis may occur following treatment with immune globulin products, including HYQVIA. Risk factors may include advanced age, prolonged immobilization, hypercoagulable conditions, history of venous or arterial thrombosis, use of estrogens, indwelling central vascular catheters, hyperviscosity, and cardiovascular risk factors. Thrombosis may occur in the absence of known risk factors.

Consider baseline assessment of blood viscosity in patients at risk for hyperviscosity, such as those with cryoglobulins, fasting chylomicronemia/markedly high triacylglycerols (triglycerides), or monoclonal gammopathies. For patients at risk of thrombosis, administer HYQVIA at the minimum dose and infusion rate practicable. Ensure adequate hydration in patients before administration. Monitor for signs and symptoms of thrombosis and assess blood viscosity in patients at risk for hyperviscosity. [see *Boxed Warning, Dosage and Administration* (2), *Patient Counseling Information* (17)].

# 5.3 Immunogenicity of Recombinant Human Hyaluronidase (PH20)

Eighteen percent (15 of 83) of subjects receiving HYQVIA in clinical studies developed nonneutralizing antibodies to the recombinant human hyaluronidase component. The potential exists for such antibodies to cross-react with endogenous PH20, which is known to be expressed in the adult male testes, epididymis, and sperm. It is unknown whether these antibodies may interfere with fertilization in humans. The clinical significance of these antibodies is not known.

# **5.4 Aseptic Meningitis Syndrome (AMS)**

AMS has been reported to occur with IgG products, including Immune Globulin Infusion 10% (Human) administered intravenously and subcutaneously. Discontinuation of IgG treatment has resulted in remission of AMS within several days without sequelae. The syndrome usually begins within several hours to two days following intravenously administered IgG, perhaps more frequently in association with high dose (2 g/kg) intravenously administered IgG.

AMS is characterized by the following signs and symptoms: severe headache, nuchal rigidity, drowsiness, fever, photophobia, painful eye movements, nausea and vomiting [see *Patient Counseling Information* (17)]. Cerebrospinal fluid (CSF) studies frequently reveal pleocytosis up to several thousand cells per mm³, predominantly from the granulocytic series, and elevated protein levels up to several hundred mg/dL, but negative culture results. Conduct a thorough neurological examination on patients exhibiting such symptoms and signs, including CSF studies, to rule out other causes of meningitis.

# 5.5 Hemolysis

IgG products, including HYQVIA, contain blood group antibodies which may act as hemolysins and induce *in vivo* coating of red blood cells (RBC) with IgG. These antibodies may cause a positive direct antiglobulin reaction and hemolysis<sup>6</sup>. Acute intravascular hemolysis has been reported following intravenously administered IgG, including Immune Globulin Infusion 10% (Human) administered intravenously, and delayed hemolytic anemia can develop due to enhanced RBC sequestration [see *Adverse Reactions* (6)]. Monitor patients for clinical signs and symptoms of hemolysis. If signs and/or symptoms of hemolysis are present after HYQVIA infusion, perform appropriate confirmatory laboratory testing [see *Patient Counseling Information* (17)].

#### **5.6 Renal Dysfunction/Failure**

Acute renal dysfunction/failure, acute tubular necrosis, proximal tubular nephropathy, osmotic nephrosis and death may occur upon use of IgG products administered intravenously, especially those containing sucrose<sup>4</sup>. HYQVIA does not contain sucrose. Acute renal dysfunction/failure has been reported in association with Immune Globulin Infusion 10% (Human) administered intravenously. Ensure that patients are not volume depleted prior to the initiation of infusion of HYQVIA. In patients who are at risk of developing renal dysfunction because of pre-existing renal insufficiency or predisposition to acute renal failure (such as diabetes mellitus, age greater than 65, volume depletion, sepsis, paraproteinemia, or patients receiving known nephrotoxic drugs), monitor renal function and consider lower, more frequent dosing.

Periodic monitoring of renal function and urine output is particularly important in patients judged to be at increased risk for developing acute renal failure. Assess renal function, including measurement of blood urea nitrogen (BUN) and serum creatinine, before the initial infusion of HYQVIA and again at appropriate intervals thereafter. If renal function deteriorates, consider discontinuation of HYQVIA.

# **5.7 Spread of Localized Infection**

Infusion into or around an infected area can spread a localized infection. Do not infuse HYQVIA into these areas due to potential risk of spreading a localized infection.

## **5.8 Transfusion-Related Acute Lung Injury (TRALI)**

Non-cardiogenic pulmonary edema (TRALI) may occur with intravenously administered IgG and has been reported to occur with Immune Globulin Infusion 10% (Human) administered intravenously. TRALI is characterized by severe respiratory distress, pulmonary edema, hypoxemia, normal left ventricular function, and fever. Symptoms typically occur within 1 to 6 hours after treatment.

Monitor patients for pulmonary adverse reactions [see *Patient Counseling Information* (17)]. If TRALI is suspected, conduct an evaluation, including appropriate tests for the presence of anti-neutrophil and anti-HLA antibodies in both the product and patient serum. TRALI may be managed using oxygen therapy with adequate ventilatory support.

# **5.9 Transmittable Infectious Agents**

Because Immune Globulin Infusion 10% (Human) of HYQVIA is made from human plasma, it may carry a risk of transmitting infectious agents, e.g., viruses, the variant CJD (vCJD) agent, and theoretically, the classic Creutzfeldt-Jakob disease agent. This also applies to unknown or emerging viruses and other pathogens. No cases of transmission of viral diseases or vCJD have been associated with HYQVIA.

Report all infections thought to be possibly transmitted by HYQVIA to Baxter Healthcare Corporation, at 1-800-423-2862 (in the U.S.).

# **5.10 Interference with Laboratory Tests**

After infusion of IgG, the transitory rise of the various passively transferred antibodies in the patient's blood may yield false positive serological testing results, with the potential for misleading interpretation. Passive transmission of antibodies to erythrocyte antigens (e.g., A, B, and D) may cause a positive direct or indirect antiglobulin (Coombs') test.

# **6. ADVERSE REACTIONS**

Common adverse reactions observed in clinical trials in >5% of subjects were: local reactions, headache, antibody formation against recombinant human hyaluronidase (rHuPH20), fatigue, nausea, pyrexia, and vomiting.

# **6.1 Clinical Trials Experience**

Because clinical studies are conducted under widely varying conditions, adverse reaction rates observed in clinical studies of a product cannot be directly compared to rates in the clinical studies of another product and may not reflect the rates observed in clinical practice.

Immune Globulin Infusion 10% (Human) administered intravenously: Prior to initiation of treatment with HYQVIA, 87 patients received 365 infusions of immune globulin infusion 10% (Human) encompassing 22.2 patient-years. Among the 87 patients treated, 56 (64.4%) experienced 1 or more adverse reactions. Among the 365 intravenous infusions, 158 adverse reactions occurred for a rate per infusion of 0.43.

A total of 1359 infusions of HYQVIA were administered during the trial; 230 of these infusions occurred during the ramp-up period and the other 1129 occurred during the observation period. During the observation period, 81 patients received 1129 infusions of HYQVIA, of those, 67 (82.7%) experienced one or more adverse reactions. Among the 1129 HYQVIA infusions, 456 adverse reactions occurred for a rate per infusion of 0.40. Seven of these adverse reactions were severe defined as marked impairment of function or can lead to temporary inability to resume normal life pattern; requires prolonged intervention or results in sequelae.

Adverse reactions occurring in greater than 5% of subjects associated with infusions of HYQVIA vs. Immune Globulin Infusion 10% (Human) given intravenously are shown in Table 4. The majority of these adverse reactions was mild to moderate in severity and did not necessitate discontinuing the infusions. Mild is defined as transient discomfort that resolves spontaneously or with minimal intervention; moderate is defined as limited impairment of function and resolves spontaneously or with minimal intervention with no sequelae. No serious adverse reactions occurred during the HYQVIA clinical trials.

Table 4

Adverse Reactions<sup>a</sup> in greater than 5% of Subjects Associated with Infusions of HYQVIA vs. Immune Globulin Infusion 10% (Human) (IGIV)

Given Intravenously

	HY	QVIA	IGIV Given Intravenously			
Adverse Reactions <sup>b</sup>	Number of Subjects (%) N = 81	Number of Adverse Reactions per Infusion (Rate <sup>c</sup> ) N = 1129	Number of Subjects (%) N = 87	Number of Adverse Reactions per Infusion (Rate) N = 365		
Local ARs	42 (51.9%)	234 (0.21)	4 (4.6%)	4 (0.01)		
Systemic ARs	55 (67.9%)	222 (0.20)	54 (62.1%)	154 (0.42)		
Headache	17 (21%)	40 (0.04)	22 (25.3%)	42 (0.12)		
Fatigue	9 (11.1%)	16 (0.01)	8 (9.2%)	10 (0.03)		
Nausea	6 (7.4%)	12 (0.01)	10 (11.5%)	10 (0.03)		
Pyrexia	6 (7.4%)	11 (0.01)	6 (6.9%)	7 (0.02)		
Vomiting	6 (7.4%)	11 (0.01)	5 (5.7%)	7 (0.02)		

<sup>&</sup>lt;sup>a</sup> Causally related adverse events and/or temporally associated adverse events occurring within 72 hours.

Six subjects, 2 children and 4 adults, withdrew from the trial during the efficacy treatment period with HYQVIA due to mild to moderate adverse reactions. One child withdrew due to local pain and one due to fever, vomiting, and headaches. Of the four adults, two withdrew due to local pain and swelling, one had moderate swelling that transiently extended from the abdominal infusion site to the genitalia, and one had back injury.

Antibodies binding to rHuPH20: A total of 15 out of 83 subjects who were treated with HYQVIA developed an antibody capable of binding to recombinant human hyaluronidase in the clinical trials. These antibodies were not capable of neutralizing recombinant human hyaluronidase.

In the clinical trial, no temporal association between adverse reactions and the presence of antibodies capable of binding to the Recombinant Human Hyaluronidase of HYQVIA could be demonstrated. There was no increase in incidence or severity of adverse reactions in subjects who developed antibodies to Recombinant Human Hyaluronidase of HYQVIA. In all subjects, antibody titers decreased despite continued treatment.

The effect of exposure to antibodies capable of binding to Recombinant Human Hyaluronidase of HYQVIA for periods longer than this clinical trial has not been evaluated.

The local adverse reactions are listed by frequency in Table 5. Mild swelling around the infusion site was present in most infusions due to the large volumes infused, but in general was not considered to be an adverse reaction unless it caused discomfort. Among the 234 local adverse reactions, three were severe (infusion site pain, infusion site swelling and infusion site edema that extended from the abdominal infusion site to the genitalia); all were transient and resolved without sequelae. More than 98% of local reactions were either mild (70.5%) or moderate (28.2%) in severity.

Table 5
Most Frequent Local Adverse Reactions Reported in greater than 1% of Infusion During Treatment With HYQVIA

Infusion Site Reaction	Number and Rate of Reactions per Infusion N=1129
Discomfort/pain	122 (0.11)
Erythema	32 (0.03)
Swelling/Edema	35 (0.03)
Pruritus	22 (0.02)

Rate per infusion = total number of events divided by total number of infusions

During the combined efficacy and extension trials encompassing more than 3 years, the local adverse reaction rate was 2.6 per patient-year. During the first 12 month period (months 1- 12), the rate was 3.68 local adverse reactions per patient-year. During the subsequent 12 month period (months 13-24), the rate declined to 2.12 local adverse reactions per patient-year. Finally, during the third 12 month period (months 25-36), the rate further declined to 0.37 local adverse reactions per patient-year.

Sixty-six of the 68 subjects who completed the efficacy clinical trial enrolled in a prospective, open-label, multicenter extension trial to assess the long-term safety and tolerability of HYQVIA. Sixty-three of 66 subjects enrolled received HYQVIA and 3 received IGIV. Of the 63 subjects who received HYQVIA, 48 completed the extension trial. The cumulative exposure of HYQVIA across the two trials was 188 subject-years and 2959 infusions, and a maximum exposure of 188 weeks or up to approximately 3.5 years. There were no clinically observable changes in the skin or subcutaneous tissue in either the efficacy or extension clinical trials.

<sup>&</sup>lt;sup>b</sup> Excluding infections.

<sup>&</sup>lt;sup>c</sup> Rate = total number of events divided by total number of infusions.

#### **6.2 Postmarketing Experience**

Because postmarketing reporting of adverse reactions is voluntary and from a population of uncertain size, it is not always possible to reliably estimate the frequency of these reactions or establish a causal relationship to product exposure. Postmarketing Experience of Immune Globulin Products

The following adverse reactions have been identified and reported during the postmarketing use of Immune Globulin products administered intravenously:

Hematologic Leukopenia, Pancytopenia

Neurological Transient ischemic attack, Tremor, Burning sensation, Cerebral vascular accident, Coma, Seizures, Loss of consciousness

Cardiovascular Hypotension, Hypertension, Myocardial infarction, Chest pain,

Cardiac arrest, Vascular collapse

Pulmonary edema, Dyspnea, Oxygen saturation decreased, Respiratory

Cyanosis, Hypoxemia, Bronchospasm, Apnea, Acute Respiratory Distress Syndrome (ARDS)

**Gastrointestinal** Abdominal pain, Hepatic dysfunction

Hyperhidrosis, Allergic dermatitis, Bullous dermatitis, Epider-Integumentary molysis, Erythema multiforme, Stevens-Johnson Syndrome

**Psychiatric** Anxiety, Insomnia Musculoskeletal Back Pain General/Body as a

Whole

Edema, Rigors

#### 7. DRUG INTERACTIONS

Passive transfer of antibodies may transiently impair the immune responses to live attenuated virus vaccines, such as mumps, rubella and varicella for up to 6 months and for a year or more to measles. [see Patient Counseling Information (17)]. Admixtures of HYQVIA with other drugs solutions have not been evaluated. Do not mix or administer components of HYQVIA with other products.

#### 8. USE IN SPECIFIC POPULATIONS

# 8.1 Pregnancy

Pregnancy Category C. Animal reproduction studies have not been conducted with Immune Globulin Infusion 10% (Human) component of HYQVIA. It is not known whether HYQVIA can cause fetal harm when administered to a pregnant woman or can affect reproduction capacity.

Development and reproductive toxicology studies have been conducted with recombinant human hyaluronidase in mice and rabbits [see Animal Toxicology and/or Pharmacology (13.2)]. No adverse effects on pregnancy were associated with anti-rHuPH20 antibodies. In these studies, maternal antibodies to recombinant human hyaluronidase were transferred to offspring in utero. The effects of antibodies to the recombinant human hyaluronidase component of HYQVIA on the human embryo or on human fetal development are unknown. HYQVIA should be given to a pregnant woman only if clearly indicated.

Women who become pregnant during HYQVIA treatment are encouraged to enroll in the HYQVIA Pregnancy Registry by calling 1-866-424-6724.

# **8.3 Nursing Mothers**

In animal studies, maternal antibodies binding to recombinant human hyaluronidase were transferred to offspring during lactation. The effects of antibodies that bind to recombinant human hyaluronidase of HYQVIA transferred during human lactation are unknown. HYQVIA should be given to a nursing woman only if clearly indicated.

#### 8.4 Pediatric Use

Safety has not been established in children.

# 8.5 Geriatric Use

HYQVIA was evaluated in 7 subjects over age 65 in the clinical trial. The available data are limited to draw safety conclusions.

# 11. DESCRIPTION

HYQVIA is a dual vial unit with one vial of Immune Globulin Infusion 10% (Human) and one vial of Recombinant Human Hyaluronidase.

The Immune Globulin Infusion 10% (Human) of HYQVIA is a ready-for-use sterile, liquid preparation of highly purified and concentrated IgG antibodies. The distribution of the log subclasses is similar to that of normal plasma. The Fc and Fab functions are maintained in the primary component, Pre-kallikrein activator activity is not detectable. The Immune Globulin Infusion 10% (Human) of HYQVIA contains 100 mg/mL protein. At least 98% of the protein is lgG. average immunoglobulin A (IgA) concentration is 37µg/mL, and immunoglobulin M (IgM) is present in trace amounts. The Immune Globulin Infusion 10% (Human) of HYQVIA contains a broad spectrum of IgG antibodies against bacterial and viral agents. Glycine (0.25M) serves as a stabilizing and buffering agent. There is no added sugar, sodium, or preservatives. The pH is 4.6 to 5.1. The osmolality is 240 to 300 mOsmol/kg.

The Immune Globulin Infusion 10% (Human) of HYQVIA is manufactured from large pools of human plasma. IgG preparations are purified from plasma pools using a modified Cohn-Oncley cold ethanol fractionation process, as well as cation and anion exchange chromatography.

Screening against potentially infectious agents begins with the donor selection process and continues throughout plasma collection and plasma preparation. Each individual plasma donation used in the manufacture of the Immune Globulin Infusion 10% (Human) of HYQVIA is collected only at FDA approved blood establishments and is tested by FDA licensed serological tests for Hepatitis B Surface Antigen (HBsAg), and for antibodies to Human Immunodeficiency Virus (HIV-1/HIV-2) and Hepatitis C Virus (HCV) in accordance with U.S. regulatory requirements. As an additional safety measure, mini-pools of the plasma are tested for the presence of HIV-1 and HCV by FDA licensed Nucleic Acid Testing (NAT).

To further improve the margin of safety, three dedicated, independent and effective virus inactivation/removal steps have been integrated into the manufacturing and formulation processes, namely solvent/detergent (S/D) treatment. 35 nm nanofiltration, and a low pH incubation at elevated temperature. The S/D process includes treatment with an organic mixture of tri-n-butyl phosphate, octoxynol 9 and polysorbate 80 at 18°C to 25°C for a minimum of 60 minutes7.

*In vitro* virus spiking studies have been used to validate the capability of the manufacturing process to inactivate and remove viruses. To establish the minimum applicable virus clearance capacity of the manufacturing process, these virus clearance studies were performed under extreme conditions (e.g., at minimum S/D concentrations, incubation time and temperature for the S/D treatment). Virus clearance studies for the Immune Globulin Infusion 10% (Human) of HYQVIA performed in accordance with good laboratory practices (Table 6) have demonstrated that:

- S/D treatment inactivates the lipid-enveloped viruses investigated to below detection limits within minutes.
- 35 nm nanofiltration removes lipid-enveloped viruses to below detection limits and reduces the non-lipid enveloped viruses HAV and B19V. As determined by a polymerase chain reaction assay, nanofiltration reduced B19V by a mean log<sub>10</sub> reduction factor of 4.8 genome equivalents.
- Treatment with low pH at elevated temperature of 30°C to 32°C inactivates lipid-enveloped viruses and encephalomyocarditis virus (EMCV. model for HAV) to below detection limits, and reduces mice minute virus (MMV, model for B19V).

Table 6
Three Dedicated Independent Virus Inactivation/Removal Steps
Mean Log<sub>10</sub> Reduction Factors<sup>a</sup> (RFs) For Each Virus and Manufacturing Step

Virus type		eloped RNA		Enveloped DNA		nveloped RNA	Non-enveloped DNA
Family	Retroviridae	Flaviv	iridae	Herpesviridae	Picorr	aviridae	Parvoviridae
Virus	HIV-1	BVDV	WNV	PRV	HAV	EMCV	MMV
SD treatment	> 4.5	> 6.2	n.a.	> 4.8	n.d.	n.d.	n.d
35 nm nanofiltration	> 4.5	> 5.1	>6.2	> 5.6	5.7	1.4	2.0
Low pH treatment	> 5.8	> 5.5	>6.0	> 6.5	n.d. <sup>b</sup>	> 6.3	3.1
Overall log reduction factor (ORE)	> 14.8	> 16.8	>12.2	> 16.9	5.7 b	> 7.7	5.1

Abbreviations: HIV-1, Human Immunodeficiency Virus Type 1; BVDV, Bovine Viral Diarrhea Virus (model for Hepatitis C Virus and other lipid enveloped RNA viruses); WNV, West Nile Virus; PRV, Pseudorabies Virus (model for lipid enveloped DNA viruses, including Hepatitis B Virus); EMCV, Encephalomyocarditis Virus (model for non-lipid enveloped RNA viruses, including Hepatitis A virus (HAVI); MMV, Mice Minute Virus (model for non-lipid enveloped DNA viruses, including B19 virus (B19VI); n.d. (not done), n.a. (not applicable).

The Recombinant Human Hyaluronidase of HYQVIA is produced from genetically engineered Chinese Hamster Ovary (CHO) cells containing a DNA plasmid encoding for a soluble fragment of human hyaluronidase PH20. The purified hyaluronidase glycoprotein contains 447 amino acids with an approximate molecular weight of 61,000 Daltons [see *Mechanism of Action* (12.1)]. This component is supplied as a sterile, clear, colorless, ready-foruse solution and has approximate pH of 7.4 and an osmolality of 290 to 350 m0sm. Each vial contains 160 U/mL of recombinant human hyaluronidase with 8.5 mg/mL sodium chloride, 1.78 mg/mL, sodium phosphate dibasic dihydrate, 1.0 mg/mL human albumin, 1.0 mg/mL edentate disodium dihydrate, 0.40 mg/mL calcium chloride dihydrate, and 0.17 mg/mL sodium hydroxide added for pH adjustment. It does not contain preservatives.

Due to comprehensive virus testing at the Master Cell Bank, Working Cell Bank and bulk harvest stage, effective virus reduction during the purification process and the use of pharmaceutical grade human albumin as an excipient with no other materials of human or animal origin involved in the manufacturing process, recombinant human hyaluronidase provides for high margins of safety with respect to viruses.

### 12. CLINICAL PHARMACOLOGY

#### **12.1 Mechanism of Action**

The Immune Globulin Infusion 10% (Human) provides the therapeutic effect of HYQVIA. The Recombinant Human Hyaluronidase of HYQVIA increases dispersion and absorption of the Immune Globulin Infusion 10% (Human). The Immune Globulin Infusion 10% (Human) of HYQVIA supplies a broad spectrum of opsonizing and neutralizing IgG antibodies against a wide variety of bacterial and viral agents. The Immune Globulin Infusion 10% (Human) also contains a spectrum of antibodies capable of interacting with and altering the activity of cells of the immune system as well as antibodies capable of reacting with cells such as erythrocytes. The role of these antibodies and the mechanisms of action of IgG in the Immune Globulin Infusion 10% (Human) of HYQVIA have not been fully elucidated. Hyaluronan is a polysaccharide found in the extracellular matrix of the connective tissue<sup>8</sup>. It is depolymerized by the naturally occurring enzyme hyaluronidase. Unlike the stable structural components of the interstitial matrix, hyaluronan has a very fast turnover with a half-life of approximately 0.5 days. The Recombinant Human Hyaluronidase of HYQVIA increases permeability of the subcutaneous tissue by temporarily depolymerizing hyaluronan. In the doses administered, Recombinant Human Hyaluronidase of HYQVIA acts locally. The effects of the hyaluronidase are reversible and permeability of the subcutaneous tissue is restored within 24 to 48 hours.

#### 12.3 Pharmacokinetics

The pharmacokinetics (PK) of HYQVIA was evaluated during a clinical trial of adults with PI after they achieved steady state at their 3 or 4 week dosing interval and underwent individual dose adjustment [see *Clinical Studies* (14)]. For adults, adjustment of dose was based on comparison of the ratios of the area under the IgG concentration versus time curve (AUC) during intravenous treatment versus during HYQVIA treatment.

The AUC of HYQVIA compared to conventional IGSC administration was 20% higher. The absolute bioavailability of HYQVIA was 93.3% relative to IGIV.

The pharmacokinetic parameters of HYQVIA compared to intravenously administered Immune Globulin Infusion 10% (Human) are shown in Table 7. The mean IgG dose in weekly equivalents was 147 mg/kg  $\pm$  50 (range 134 to 160 mg/kg). The serum IgG trough levels are comparable: mean serum IgG trough with HYQVIA was 1077 mg/dL compared to 1095 mg/dL with intravenously administered Immune Globulin Infusion 10% (Human). C max was lower with HYQVIA (1607 mg/dL) than with intravenously administered Immune Globulin Infusion 10% (Human) (2248 mg/dL). Time to reach maximum concentration of IgG following HYQVIA administration was 5 (3.3-5.1) days.

In the extension trial, reducing the dosing interval from 4 to 2 weeks resulted in a mean increase of 13% in serum IG trough levels.

Table 7
Pharmacokinetic Parameters of HYQVIA Compared to Intravenously
Administered Immune Globulin Infusion 10% (Human) (IGIV)

rammotorea minane alessami miaelen 10/8 (naman) (lare)					
	HYQVIA	IGIV			
Number of Subjects	60	68			
IgG Weekly Dose [mg/kg/week]					
Mean (SD)	147 (50)	139 (55)			
95% CI	134 to 160	126 to 153			
C max [mg/dL]					
Mean (SD)	1607 (382)	2248 (547)			
95% CI	1508 to 1706	2116 to 2380			
IgG Trough Levels [mg/dL]a					
Mean (SD)	1077 (275)	1095 (321)			
95% CI	1004 to 1149	1017 to 1174			
AUC/week [g*days/L]b					
Mean (SD)	91.4 (21)	98.7 (24.3)			
95% CI	85.9 to 96.8	92.8 to 104.5			
Bioavailability <sup>c</sup>					
Point estimate	93.3	100% (defined)			
90% CI	91.4 to 95.2	N/A			
Clearance [mL/kg/day]					
Mean (SD)	1.6 (0.5) <sup>d</sup>	1.4 (0.4)			
95% CI	1.5 to 1.8	1.3 to 1.5			
Terminal Half-life [days]					
Mean (SD)	59.3 (36.1)	41.6 (26.9)			
95% CI	50 to 68.6	35.1 to 48.1			
T max [days]					
Median	5.0	0.1			
95% CI	3.3 to 5.1	0.1 to 0.1			

<sup>&</sup>lt;sup>a</sup> N=58 for HYQVIA and N=67 for IGIV

Figure 1 shows mean concentration-time plot of IgG in subjects 12 years and older. The concentration-time profile of HYQVIA is similar to that of intravenous administration but without the high peak. The peak to trough variation is more similar to subcutaneous administration.

For the calculation of these RF data from virus clearance study reports, applicable manufacturing conditions were used. Log<sub>10</sub> RFs on the order of 4 or more are considered effective for virus clearance in accordance with the Committee for Medicinal Products for Human Use (CHMP, formerly CPMP) quidelines.

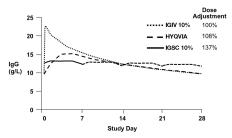
b No RF obtained due to immediate neutralization of HAV by the anti-HAV antibodies present in the product.

<sup>&</sup>lt;sup>b</sup> Standardized to a 7 day interval

<sup>&</sup>lt;sup>c</sup> N=58 for HYQVIA

d Apparent clearance

Figure 1
Pharmacokinetic Comparison of Mean IgG Values for HYQVIA vs. Intravenously and Subcutaneously Administered Immune Globulin Infusion 10% (Human)\*



<sup>\*</sup> IGIV and HYQVIA data at 28 day dosing interval; IGSC data at 7 day dosing interval; IGSC dotted line shows weekly dose extrapolated over 21 additional days.

# 13. NONCLINICAL TOXICOLOGY

# 13.1 Carcinogenesis, Mutagenesis, Impairment of Fertility

Immune Globulin Infusion 10% (Human)

Long-term animal studies have not been conducted to evaluate the carcinogenic potential of Immune Globulin Infusion 10% (Human) or its effect on fertility.

An *in vitro* mutagenicity test was performed for Immune Globulin Infusion 10% (Human) and there was no evidence of mutagenicity observed.

Recombinant Human Hyaluronidase

Hyaluronidases are found in most tissues of the body. Long-term animal studies to evaluate the carcinogenic or mutagenic potential of recombinant human hyaluronidase have not been conducted.

No adverse effects on fertility were observed in mice, rabbits and cynomolgus monkeys exposed to antibodies that bind to recombinant human hyaluronidase and species-specific hyaluronidase. Reversible infertility has been observed in male and female guinea pigs immunized to produce antibodies to hyaluronidase. However, antibodies to hyaluronidase did not influence reproduction following immunization of mice, rabbits, sheep, or cynomolgus monkeys. The effects of antibodies that bind to recombinant human hyaluronidase on human fertility are unknown.

# 13.2 Animal Toxicology and/or Pharmacology

Developmental studies in mice demonstrated that administration of recombinant human hyaluronidase did not produce teratogenicity or signs of maternal toxicity at doses up to 18 mg/kg (2.2 x 10<sup>6</sup> U/kg), which is 28,800 times higher than the typical monthly human dose. Maternal doses of 9 and 18 mg/kg were associated with reduced fetal weight and an increased number of fetal resorptions. No adverse effects on fetal development were observed at a maternal dose of 3 mg/kg (360,000 U/kg), which is 4800 times higher than the typical monthly human dose.

In a peri-and post-natal reproduction study, female mice were dosed daily with recombinant human hyaluronidase from implantation through lactation and weaning. There were no adverse effects on gestation, parturition, lactation and maternal behavior or on the development of the male or female offspring of the treated female mice in terms of sexual maturation, learning and memory of offspring, or their ability to produce another generation of offspring at doses up to 9 mg/kg (1.1 x10<sup>6</sup> Unit/kg) which is 14,400 times higher than the typical monthly human dose.

#### 14. CLINICAL STUDIES

A prospective, open-label, non-controlled, multi-center trial was conducted in the US to determine the efficacy, tolerability and pharmacokinetics (PK) of HYQVIA in subjects with PI. Two cohorts of subjects were enrolled. Thirty-one subjects had been treated intravenously for three months and then subcutaneously each week at 137% of the intravenous dose for approximately one year before transitioning to the HYQVIA trial. The remaining subjects also were treated intravenously for 3 months and then immediately began treatment with HYQVIA in the trial.

One week after the last intravenous or subcutaneous infusion, each subject began subcutaneous treatment with HYQVIA. After placing the subcutaneous needle set, the hyaluronidase of HYQVIA was infused through the needle set followed within 10 minutes by the immune globulin of HYQVIA at 108% of the intravenous dose. Dosing began with a 1-week equivalent dose. One week later, a 2-week dose was administered, followed 2 weeks later with a 3-week dose. For those subjects who were on a 4-week dose interval prior to entering the trial, 3 weeks later the 4-week dose was administered. This ramp-up period allowed subjects to become familiar with the large volumes required for a full 3- or 4-week treatment. Subsequently, subjects continued the 3- or 4-week dosing for the remainder of the trial. After 3 doses at the full volume, a serum IgG trough level was obtained for all subjects, and used to individually adapt the subcutaneous dose of HYQVIA to compensate for individual variation from the mean value of 108% [see Pharmacokinetics (12.3) and Dosage and Administration (2.1)]. All subjects who completed the trial received a minimum of 12 infusions at this individually adapted dose. The period after the ramp-up was considered the efficacy period and used for safety and efficacy analyses. Outcome measures included the rate of infections, adverse reactions, tolerability of the infusions of HYQVIA, number of infusion sites per month, and infusion rate. Eighty-nine subjects were enrolled, 87 treated intravenously and 83 treated with HYQVIA. The majority were Caucasian (79/87, 90.8%). Median age was 35.0 years (range 4 to 78 years). Forty-four of the subjects were naïve to subcutaneous treatment. Median serum IgG trough levels for the 6 months before enrollment were 1033.5 mg/dL (range: 405 to 3200 mg/dL) in subcutaneous-experienced subjects and 1000 mg/dL (range: 636 to 3200) in the subcutaneous-naïve subjects.

The 83 subjects received a total of 1359 infusions of HYQVIA during the entire trial. Of these, 1129 were administered after the ramp-up when the subjects were on a consistent interval of 3 or 4 weeks, which was predetermined to be the efficacy period for data analysis.

Median duration of treatment in the IGIV period was 91 days (range 84 to 122 days). Median duration of HYQVIA treatment during the dose ramp-up period was 42 days (range 20 to 49), and during the efficacy period was 366 days (range 42 to 507 days). None of the subjects withdrew due to a severe or serious local or systemic adverse reaction [see *Clinical Trial Experience* (6.1)].

There were two acute serious bacterial infections (ASBI); both episodes of pneumonia treated as outpatients with oral antibiotics, during the 12-month efficacy period and one additional pneumonia that required hospitalization during the ramp-up. Based on this, the annualized rate of ASBI while treated with HYQVIA was 0.025, with an upper 99% confidence limit of 0.046, which is significantly less than (p < 0.0001) the rate of one infection per year  $^{10}$ .

The overall rates of infections throughout both the efficacy and extension trials are shown in Table 8. The secondary endpoints evaluated in the efficacy trial were the annual rate of allinfections and other efficacy measures.

Table 8
Summary of Infections and Other Secondary Efficacy Endpoints

	Annual Rate		
Parameter Parame	Mean	95% CI	
Infections per patient per year (Efficacy Trial)	2.97	2.51 to 3.47	
Infections per patient per year (Efficacy and Extension Trials)	2.99	2.60 to 3.92	
Days off school/work	3.41	2.44 to 4.5	
Days on antibiotics	20.58	15.71 to 26.3	
Unscheduled physician visits for infections	4.87	3.9 to 5.97	
Days in hospital due to infection	0.0	0.0 to 0.12	

An objective of the trial was to achieve the same number or fewer infusions with HYQVIA per month as with intravenous administration and significantly fewer than with conventional subcutaneous administration. Summary of infusions of intravenous administration compared to HYQVIA administration is presented in Table 9.

Table 9
Summary of Infusions

Parameter	Intravenous	HYQVIA
Median monthly number of infusion sites	1.34 (1.2 to 1.7)	1.09 (1.0 to 3.5)
Mean volume per site (mL)	339 (75 to 800)	292 (91 to 648)
Dose per site (g)	33.9 (7.5 to 80.0)	29.2 (9.1 to 64.8)
Median duration of individual infusions (hr)	2.33 (0.92 to 6.33)	2.08 (0.83 to 4.68)
Monthly median infusion time (hr/month)	3.2	2.64
Median maximum infusion rate (mL/hr)	246 (60 to 668)	300 (10 to 300)
Percent (%) of infusion completed without change in rate, interruption and discontinuation	95.9	97.7

Sixteen of 83 subjects (19.3%) were infused every 3 weeks and 67 (80.7%) were infused every 4 weeks. Seventy-eight of 83 (94%) of subjects attained the same 3- or 4-week dosing as their previous IV treatment. One decreased from 4 to 3 weeks, one from 4 to 2 weeks and one from 3 to 2 weeks. The primary reason for decreasing the interval was discomfort due to swelling.

In a separate study evaluating subcutaneous treatment with Immune Globulin Infusion 10% (Human), a median of 21.43 sites were required each month with a median monthly infusion time of 5.35 hours.

# 15. REFERENCES

- Orange JS, Hossny EM, Weiler CR, Ballow M, Berger M, Bonilla FA, Buckley R, Chinen J, El-Gamal Y, Mazer BD, Nelson Jr. RP, Patel DD, Secord E, Sorenson RU, Wasserman RL, Cunningham-Rundles C, Use of Intravenous Immunoglobulin in Human Disease: A Review of Evidence by Members of the Primary Immunodeficiency Committee of the American Academy of Allergy, Asthma, and Immunology. J Allergy Clin Immunol 2006:117:S525-53.
- Bonilla FA, Bernstein IL, Khan DA, Ballas ZK, Chinen J, Frank MM, et al. Practice parameter for the diagnosis and management of primary immunodeficiency. Ann Allergy Asthma Immunol. 2005;94(suppl 1):S1-63.
- Eijkhout HW, Der Meer JW, Kallenberg CG, et al. The effect of two different dosages of intravenous immunoglobulin on the incidence of recurrent infections in patients with primary hypogammaglobulinemia. A randomized, double-blind, multicenter crossover trial. *Ann Intern Med*. 2001;135:165-174.
- Pierce LR, Jain N. Risks associated with the use of intravenous immunoglobulin. *Transfusion Med Rev.* 2003;17:241-251.
- Katz U, Sheonfeld Y. Review: intravenous immunoglobulin therapy and thromboembolic complications. *Lupus* 2005;14:802-8.
- Daw Z, Padmore R, Neurath D, Cober N, Tokessy M, Desjardins D, et al. Hemolytic transfusion reactions after administration of intravenous intravenous immune (gamma) globulin: a case series analysis. *Transfusion* 2008;48:1598-601.
- Kreil TR, Berting A, Kistner O, Kindermann J. West Nile virus and the safety of plasma derivatives: verification of high safety margins, and the validity of predictions based on model virus data. *Transfusion* 2003;43:1023-1028.
- Bookbinder LH, Hofer A, Haller MF, Zepeda ML, Keller G-A, Lim JE, Edginton TS, Shepard HM, Patton JS, Frost Gl. A recombinant human enzyme for enhanced interstitial transport of therapeutics. *J of Controlled Release* 2006;114:230-241.
- Wasserman RL, Melamed I, Kobrynski L, Strausbaugh SD, Stein MR, Sharkhawy M, Engl W, Leibl H, Sobolevsky L, Gelmont D, Schiff RI, Grossman WJ. Efficacy, Safety, and Pharmacokinetics of a 10% Liquid Immune Globulin Preparation (GAMMAGARD LIQUID, 10%) Administered Subcutaneously in Subjects with Primary Immunodeficiency Disease. J Clin Immunol. 2011 Mar 22. [Epub ahead of print]
- Golding B. IGIV Clinical Endpoints. Presented at: Blood Products Advisory Committee, 65th Meeting. 17 March 2000. Silver Spring, MD.

#### 16. HOW SUPPLIED/STORAGE AND HANDLING

How Supplied

HYQVIA is supplied in a dual vial unit of two single use vials containing the labeled amount of functionally active Immune Globulin Infusion 10% (Human) and Recombinant Human Hyaluronidase. The packaging of this product is not made with natural rubber latex.

The following presentations of HYQVIA are available:

		in Infusion 10% man)	Recombinant Human Hyaluronidase		
NDC Number	Volume	Grams Protein	Volume	Units	
0944-2510- 02	25 mL	2.5	1.25 mL	200	
0944-2511- 02	50 mL	5.0	2.5 mL	400	
0944-2512- 02	100 mL	10.0	5.0 mL	800	
0944-2513- 02	200 mL	20.0	10.0 mL	1600	
0944-2514- 02	300 mL	30.0	15.0 mL	2400	

Storage and Handling

#### Do not freeze.

Keep the vials in the carton in order to protect from light.

Refrigeration: 2° to 8°C [36° to 46°F] for up to 36 months.

**Room Temperature:** up to 25°C [77°F] for up to 3 months during the first 24 months from the date of manufacturing (Mfg date) printed on the carton.

- HYQVIA must be used within 3 months after removal to room temperature but within the expiration date on the carton and vial label.
- Do not return HYQVIA to the refrigerator after it has been stored at room temperature.

#### 17. PATIENT COUNSELING INFORMATION

See FDA-approved patient labeling (Information for Patients). Inform patients to immediately report the following signs and symptoms to their healthcare professional:

- Acute respiratory distress, wheezing, swelling of the airway or severe hives or itching. [see *Warnings and Precautions* (5.1)]
- Instruct patients to immediately report symptoms of thrombosis. These
  symptoms may include pain and/or swelling of an arm or leg with warmth
  over the affected area, discoloration of an arm or leg, unexplained
  shortness of breath, chest pain or discomfort that worsens on deep
  breathing, unexplained rapid pulse, numbness or weakness on one side of
  the body. [see Warnings and Precautions (5.2)]
- Advise patients that PH20 antibodies can develop. The potential exists for such antibodies to cross-react with endogenous PH20, which is known to be expressed in the adult male reproductive tract. The clinical significance of these antibodies is unknown. [see Warning and Precautions (5.3)]
- Severe headache, neck stiffness, drowsiness, fever, sensitivity to light, painful eye movements, nausea, and vomiting. [see Warnings and Precautions (5.3)]
- Increased heart rate, fatigue, yellowing of the skin or eyes, and darkcolored urine. [see Warnings and Precautions (5.5)]
- Decreased urine output, sudden weight gain, fluid retention/edema, and/ or shortness of breath. [see Warnings and Precautions (5.6)]
- Trouble breathing, chest pain, blue lips or extremities, or fever that can occur 1 to 6 hours after an infusion of HYQVIA. [see Warnings and Precautions (5.8)]
- Inform patients that HYQVIA is made from human plasma and may contain infectious agents that can cause disease (e.g., viruses and, theoretically, the vCJD agent). Patients should report any symptoms that concern them which might be caused by virus infections. [see Warnings and Precautions (5.9)]
- Inform the female patient of the possibility of participating in the pregnancy registry. [see Use in Specific Populations (8.1)]
- Inform patients that HYQVIA can interfere with their immune response to live viral vaccines such as measles, mumps, rubella, and varicella, and instruct patients to notify their healthcare professional of this potential interaction when they are receiving vaccinations. [see *Drug Interactions* (7)]

**Self-administration** – If self-administration is deemed appropriate by the physician, give clear instructions and training on how to administer HYQVIA. Document their ability to independently administer HYQVIA.

- Ensure the patient understands the importance of following regularly scheduled infusions to maintain appropriate steady IqG levels.
- Instruct the patient to keep a treatment infusion log. This infusion log should include information about each infusion such as, the lot number(s), infusion site location, the time, date, dose, and any reactions.
- Inform the patient that due to the volume that can be infused, swelling
  is common with HYQVIA. Mild to moderate local infusion-site reactions
  (e.g., swelling and redness) are common side effects of facilitated
  subcutaneous treatment with HYQVIA. Instruct the patient to contact their
  healthcare professional if a local reaction increases in severity or persists
  for more than a few days.
- Instruct the patient on the importance of following the directions for the pump for infusion of the Immune Globulin Infusion 10% (Human) of HYQVIA.

#### **Information For Patients**

#### **HYOVIA**

# Immune Globulin Infusion 10% (Human) Recombinant Human Hyaluronidase For Subcutaneous Administration

The following summarizes important information about HYQVIA (pronounced Hi-Q-via). Please read it carefully before using this medicine. This information does not take the place of talking with your healthcare professional, and it does not include all of the important information about HYQVIA. If you have any questions after reading this, ask your healthcare professional.

# What is the most important information that I should know about HYQVIA?

- HYQVIA can cause blood clots.
- Call your healthcare professional if you have pain, swelling, warmth, redness, or a lump in your legs or arms, other than at the infusion site(s),
  unexplained shortness of breath, chest pain or discomfort that worsens on deep breathing, unexplained rapid pulse, numbness or weakness on one side
  of the body.
- Your healthcare professional may perform blood tests regularly to check your IgG level.
- With your consent, your healthcare professional may provide blood samples to Baxter Healthcare Corporation to test for antibodies that may form against
  the hyaluronidase part of HYQVIA.
- Do not infuse HYQVIA into or around an infected or red swollen area because it can cause infection to spread.
- Talk to your healthcare professional if you become pregnant. Women who become pregnant during HYQVIA treatment are encouraged to enroll in the HYQVIA Pregnancy Registry by calling 1-866-424-6724.

# What should I tell my healthcare professional before I start using HYQVIA?

Before starting HYQVIA, tell your healthcare professional if you:

- Have or had any kidney, liver, or heart problems or history of blood clots because HYQVIA can make these problems worse.
- Have IgA deficiency or a history of severe allergic reactions to IgG or other blood products.
- · Are pregnant, trying to become pregnant or are breast feeding.

#### What is HYQVIA?

HYQVIA is a liquid medicine containing immune globulin and recombinant human hyaluronidase. HYQVIA contains IgG antibodies, collected from human plasma donated by healthy people. The antibodies help your body to fight off bacterial and viral infections. The hyaluronidase part of HYQVIA helps more of the immune globulin get absorbed into the body to fight infection.

# Who should not take HYQVIA?

- Do not take HYQVIA if you: Are allergic to IgG, hyaluronidase, or other blood products.
- · Have IgA deficiency with antibodies to IgA.

# How should I take HYQVIA?

- HYQVIA is infused under the skin (subcutaneously) up to once every 4 weeks.
- You can get HYQVIA at your healthcare professional's office, clinic, or hospital.
- You can use HYQVIA at home. You and your healthcare professional will decide if home self-infusion is right for you.

# What are the possible or reasonably likely side effects of HYQVIA?

After HYQVIA infusion a temporary, soft swelling may occur around the infusion site, which may last 1 to 3 days, due to the volume of fluid infused. The following local reactions may occur at the site of infusion and generally go away in a few hours. Local reactions are less likely after the first few infusions.

Mild or moderate pain

Swelling

Redness

Itching

The most common side effects of HYQVIA are:

Headache

**Fatique** 

Nausea

Fever

Vomiting

Antibodies to the hyaluronidase component of HYQVIA were formed in some patients taking HYQVIA. It is not known if there is any long term effect. In theory, these antibodies could react with your body's own PH20. PH20 is present in the male reproductive tract. So far, these antibodies have not been associated with increased or new side-effects.

Call your healthcare professional or go to your emergency department right away if you get:

- Hives, swelling in the mouth or throat, itching, trouble breathing, wheezing, fainting or dizziness. These could be signs of a serious allergic reaction.
- Bad headache with nausea, vomiting, stiff neck, fever, and sensitivity to light. These could be signs of swelling in your brain.
- Reduced urination, sudden weight gain, or swelling in your legs. These could be signs of a kidney problem.
- Pain, swelling, warmth, redness, or a lump in your legs or arms, other than at the infusion site(s). These could be signs of a blood clot.
- Brown or red urine, fast heart rate, yellow skin or eyes. These could be signs of a liver or blood problem.
- Chest pain or trouble breathing, blue lips or extremities. These could be signs of a lung problem.

These are not all of the possible side effects for HYQVIA. You can ask your healthcare professional for information that is provided to healthcare professionals. Talk to your healthcare professional about any side effects that bother you or that don't go away.

#### **How do I store HYQVIA?**

Store HYQVIA refrigerated or at room temperature.

- You can store HYQVIA in the refrigerator (36° to 46°F [2° to 8°C]) for up to 36 months.
- You can store HYQVIA at room temperature (up to 77°F [25°C]) for up to 3 months during the first 24 months from the date of manufacturing (Mfg Date) printed on the carton.
- Do not return HYQVIA to the refrigerator if you take it out to room temperature.

Check the expiration date on the carton and vial label. Do not use HYQVIA after the expiration date.

Do not freeze.

Protect from light. You can use the original HYQVIA containers to protect it from light.

#### **Resources at Baxter Available to Patients**

For more information on patient resources and education, please visit www.immunedisease.com.

If you receive HYQVIA while pregnant you can participate in the pregnancy registry by calling 1-866-424-6724.

# **Detailed Instructions for Administration**

Do not use HYQVIA at home until you get instructions and training from your healthcare professional.

Your healthcare professional will decide which administration system that is right for you. You will take the hyaluronidase first. Then, within 10 minutes, you will take the immune globulin through an infusion pump.

Prepare HYQVIA vial(s):

- Remove HYQVIA from the box. Allow vials to reach room temperature. This may take up to 60 minutes.
- Do not apply heat or place in microwave.
- . Do not shake the vials.

# 1. Check the vials:

- Do not use after expiration date.
- Do not use if the protective cap is missing or broken.
- Look at the color:
  - The Recombinant Human Hyaluronidase (HY) should be clear and colorless.
  - The Immune Globulin Infusion 10% (Human) (IG) should be clear and colorless or pale yellow.
  - If either liquid is cloudy or has particles, do not use.

# 2. Prepare for Infusion:

· Gather all supplies:

Items include: dual vial unit(s) of HYQVIA, infusion supplies: subcutaneous needle set, solution container (bag or syringe), sterile clear bandage and tape, pump tubing, transfer devices, syringe(s), gauze, tape, sharps container, infusion pump, infusion log and other supplies as needed.

- · Clean work area.
- Program the infusion pump according to prescribed infusion rates and manufacturer's instructions.
- Wash hands thoroughly.
- Open supplies as shown by your healthcare professional.
- If your HYQVIA vials are pooled together by your pharmacist, skip to step 5.





#### **HYOVIA**

# Immune Globulin Infusion 10% (Human) Recombinant Human Hyaluronidase For Subcutaneous Administration

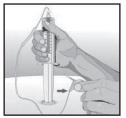
# 3. Prepare the Hyaluronidase (Labeled as "HY"):

- Prior to use, take off the protective caps and wipe each of the HY vials (top of vial) with an alcohol wipe and allow to dry.
- Remove sterile syringe from package and attach to a sterile needle/needle-less transfer device.
- Pull back on plunger of the syringe to fill the syringe with air equal to the amount in the HY vial.
- Insert needle into the center of the vial stopper.
- Inject air into the vial and withdraw the full contents of the HY vial(s) into a syringe.
- Repeat the above steps for each additional HY vial using the same syringe, if possible.
- Remove the syringe from the needle/needle-less transfer device.
- · Attach the syringe filled with HY to the needle set.
- Point the syringe tip up and push the plunger of the syringe to remove the air and fill the needle set up to the needle hub with the HY.









# 4. Prepare the immune globulin (Labeled as "IG"):

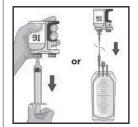
- · Wipe each stopper with a sterile alcohol wipe and allow to dry.
- Transfer the vial(s) labeled IG into either syringe(s) or an infusion bag or as shown by your healthcare professional:

# - If using syringe(s):

- Attach a sterile syringe to a vented spike.
- Insert the vented spike into the center of the IG vials.
- Turn the vial upside down and pull back on the plunger to pull the IG into the syringe(s).
- Repeat these steps, if using multiple vials to achieve the desired dose.
- If using a sterile needle, attach a sterile syringe to the sterile needle and pull back the plunger of syringe to fill with air which should equal amount of the liquid you will be taking from the vial. Insert the needle into the center of the stopper, and inject air in. Pull back on the plunger to withdraw the desired volume.

# — If using an infusion bag:

- Insert the vented spike into the center of each IG vial. Open the vent.
- Turn the vial upside down and fill the bag with the IG. Repeat this step, if using multiple vials to achieve the desired dose.
- Remove the filling tube(s) of the bag and place a sterile cap over the open end of the bag and close the clamp on bag.
- Insert the spike of the administration pump tubing into the bag and fill as directed by your healthcare professional.



# 5. Prepare the infusion site:

- Choose an infusion site(s) in either the middle or upper abdomen or thigh. Avoid: bony areas, visible blood vessels, scars and any areas of inflammation (irritation) or infection.
- Select sites on the opposite sides of the body if instructed to infuse in two sites.
- Rotate sites by choosing opposite sides of the body between future infusions.
- Wipe the infusion site(s) with a sterile alcohol wipe beginning at the center of each infusion site and moving outward in a circular motion. Allow the infusion site(s) to dry (at least 30 seconds).





# 6. Insert and secure the 24 gauge subcutaneous needle:

- Remove the needle cover. Firmly grasp and pinch at least 1 inch of skin between two fingers.
- Insert needle with a rapid motion straight into the skin at a 90 degree angle. Tape needle in place with sterile tape.
- · Repeat this step if you have a second infusion site.
- Check for proper needle placement by pulling back on the syringe plunger to check for blood return in the tubing of the needle set.
- If blood is seen in the tubing, remove and discard the subcutaneous needle and repeat steps 3, 5 and 6 with a new subcutaneous needle and infusion site.
- Secure the needle set in place by applying a sterile protective dressing over the site. If more than one site is used, repeat the steps.

# 90° to skin

# 7. Administer the hvaluronidase (Labeled as "HY"):

- Administer the HY at an initial rate per infusion site of approximately 1 to 2 mL per minute and increase as tolerated. Divide the contents equally between sites, if more than one site is used.
- Remove the syringe from the needle set, after infusing all of the content of the syringe.
- Attach the pump tubing or syringe filled with the IG to the same needle set.

# 8. Administer the immune globulin (Labeled as "IG"):

Within 10 minutes of completing the infusion of the HY, start the pump to administer the IG.

• Flush infusion tubing up to the needle hub with normal saline or Dextrose 5% in water (D5W) at the end of infusion, if directed by your healthcare professional.

#### 9. Remove subcutaneous needle(s) from the infusion site(s):

- Remove the needle set by loosening the tape on all edges.
- · Pull the needle wings straight up and out.
- Gently press a small piece of gauze over the needle site and cover with a dressing.
- Throw away the needle(s) into the sharps container.



# 10. Record the infusion:

- Remove the peel-off label from HYQVIA vial(s), which has the product lot number and expiration date, and place the label in your treatment record/infusion log.
- Write down the date, time, dose, site(s) of infusion (to assist in rotating sites) and any reactions after each infusion.
- Throw away the disposable supplies, vials, and unused product as recommended by your healthcare professional.

